POICO National Research Center

THE NCS

THE NATIONAL COMMUNITY SURVEY™

Results for Arlington Heights, IL 2023 National Community Survey™

" " " " 66 " 22 66 פפ " 22 " 66 " " " " " " 66 99 99 66 99 " 66 66 33 " " 66 66 " "



Civic Communication & Analytics Platform

Smarter, better connected communities. A civic surveying, policy polling, and constituent communication tech platform.

National Research Center

Advanced Survey Science & Performance Analytics

Data insights to help communities move forward. The premiere provider of professional civic surveys and performance benchmarking analyses.

Questions about our product? Visit <u>www.polco.us</u> to learn more Exclusive partners of:

ICMA N

Role of Resident Surveys in Local Governance



Facets of Community Livability



THE NCS

THE NATIONAL COMMUNITY SURVEY™

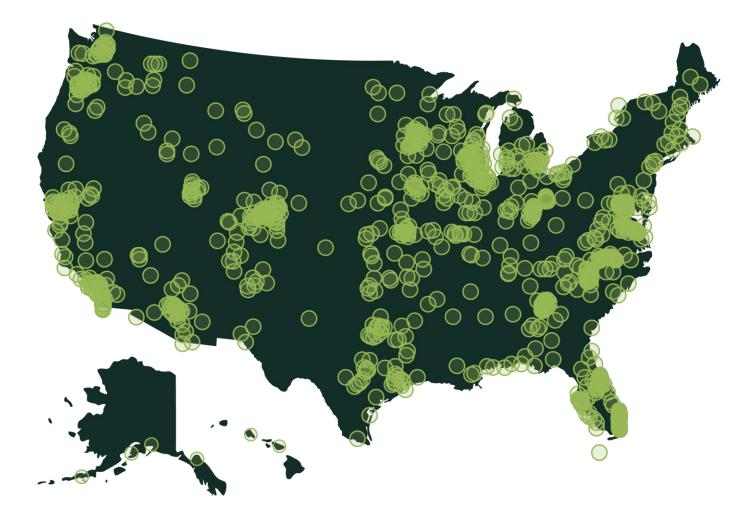
The National Community Survey in Arlington Heights

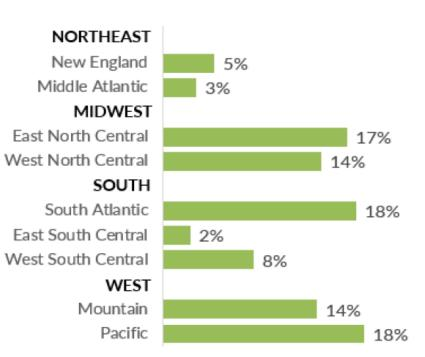
The NCS for Arlington Heights

- First time conducting The NCS
- Survey conducted from March 24, 2023 May 6, 2023
- Mailing approach employed:
 - Probability-based sample of 2,800 randomly selected households
 - 523 total responses received
 - 19% overall response rate
 - Non-probability, open-participation survey: 343 responses
- Results statistically weighted to reflect Arlington Heights overall
- 95% confidence interval with a +/- 4% margin of error



Polco's Benchmarking Database





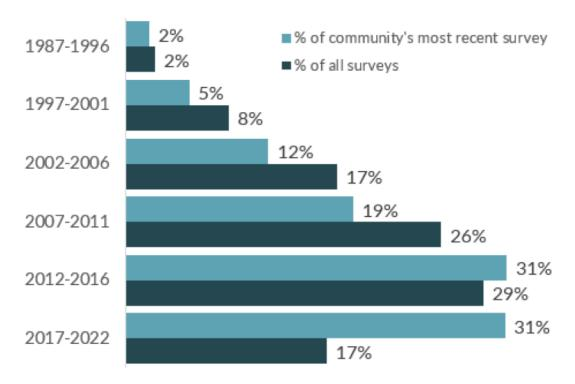
66 66 77 W 77 66 66 77 22 66 99 76 66 92 66 93 77 22 23 77 22 23 77 4

Polco's Benchmarking Database

Community Population by Type of Jurisdiction



Year Surveys Were Conducted



66 66 77 NN 77 66 66 77 22 66 97 62 23 66 92 66 77 22 23 77 22 23 77 22 23



Overview of Survey Results



66
66
77
11
77
12
77
12
11
11
11
11
11
11
11
11
11
11
11
11
11
11
11
11
11
11
11
11
11
11
11
11
11
11
11
11
11
11
11
11
11
11
11
11
11
11
11
11
11
11
11
11
11
11
11
11
11
11
11
11
11
11
11
11
11
11
11
11
11
11
11
11
11
11
11
11
11
11
11
11
11
11
11
11
11
11
11
11
11
11
11
11
11
11
11
11
11
11
11
11
11
11
11
11
11
11
11
11
11
11
11
11
<td

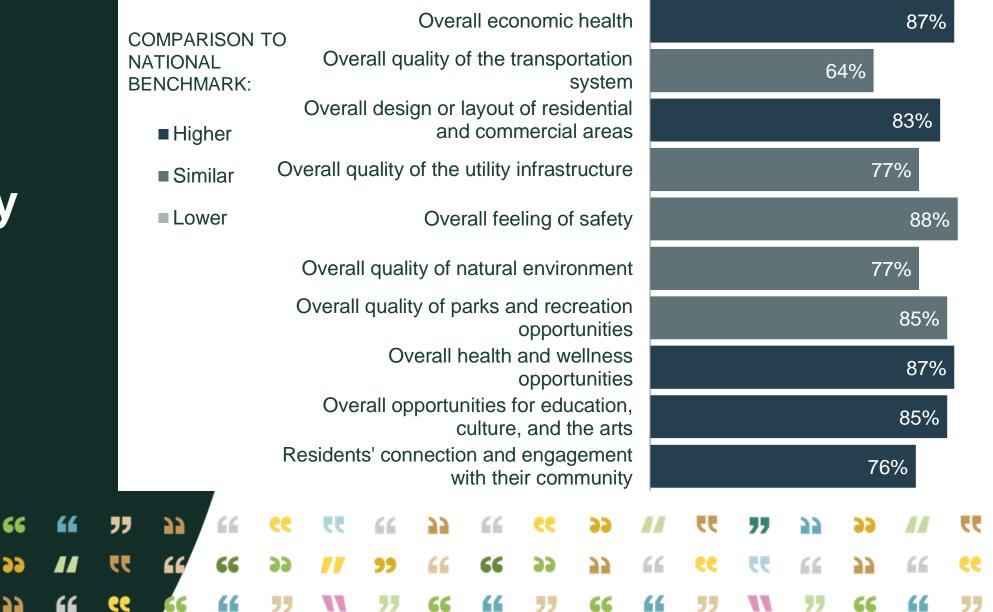


Facets of Community Livability: Quality

"

"

PERCENT EXCELLENT or GOOD





Facets of Community Livability: Importance

"

PERCENT ESSENTIAL OR VERY **IMPORTANT** Overall economic health COMPARISON TO Overall quality of the transportation system Overall design or layout of residential and commercial areas

Overall quality of the utility infrastructure Similar

NATIONAL

"

"

"

66

"

"

66

33

"

"

BENCHMARK:

Higher

- Lower Overall feeling of safety
 - Overall quality of natural environment
 - Overall quality of parks and recreation opportunities Overall health and wellness opportunities Overall opportunities for education, culture, and the arts
 - Residents' connection and engagement with their community

	93%
74%	
67%	
	91%
	92%
80	%
	87%
71%	
70%	

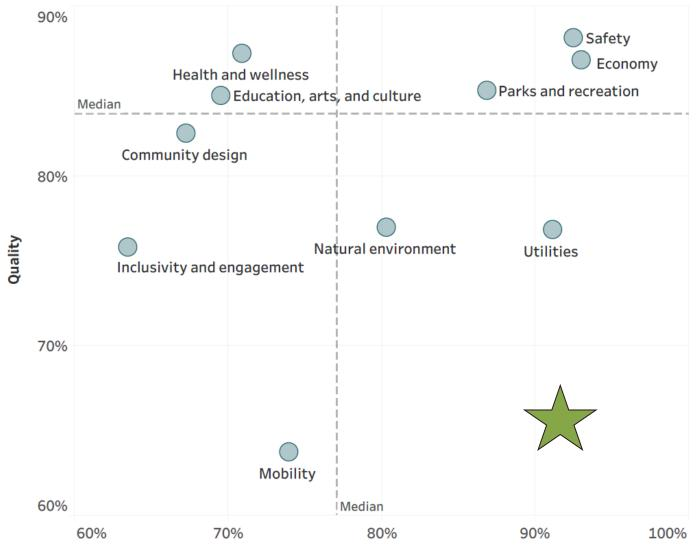
63%

"

55

66

Balancing Quality and Importance



Importance

Comparisons to National Benchmarks






Key Findings




66
64
77
33
64
66
64
33
64
66
66
33
77
33
33
77
66
64
77
33
34
66
66
33
77
33
33
77
66
66
33
77
66
66
77
33
33
77
66
66
33
77
66
66
77
33
33
77
66
66
77
33
33
77
66
66
77
33
33
77
66
66
77
33
33
77
66
66
77
33
34
66
66
33
77
66
66
77
33
34
66
66
66
66
77
66
66
77
78
35
77
66
66
77
78
66
66
77
78
66
66
77
78
77
78
77
78
77
78
66
66
77
<td

Key Finding #1:

Arlington Heights residents experience a high quality of life and a strong sense of community.



Overall Community Quality

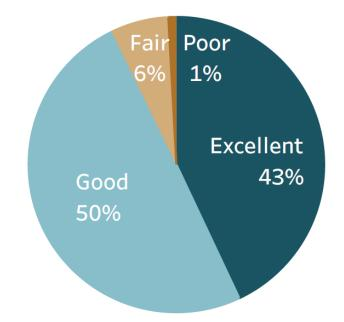


Over 9 in 10

residents gave **excellent** or **good** ratings to:

- The overall quality of life in Arlington Heights
- Arlington Heights as a place to live
- Arlington Heights as a place to raise children





9 in 10 residents also:

- Would recommend living in Arlington Heights
- Plan to remain in Arlington Heights for the next 5 years



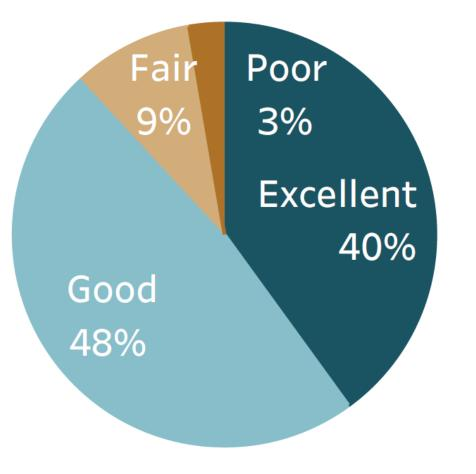
Residents generally feel safe in Arlington Heights but continue to prioritize safety within the comunity.

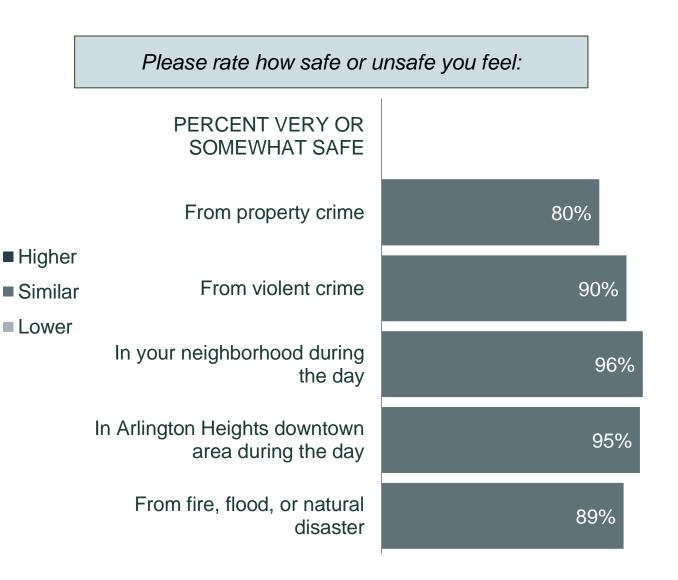




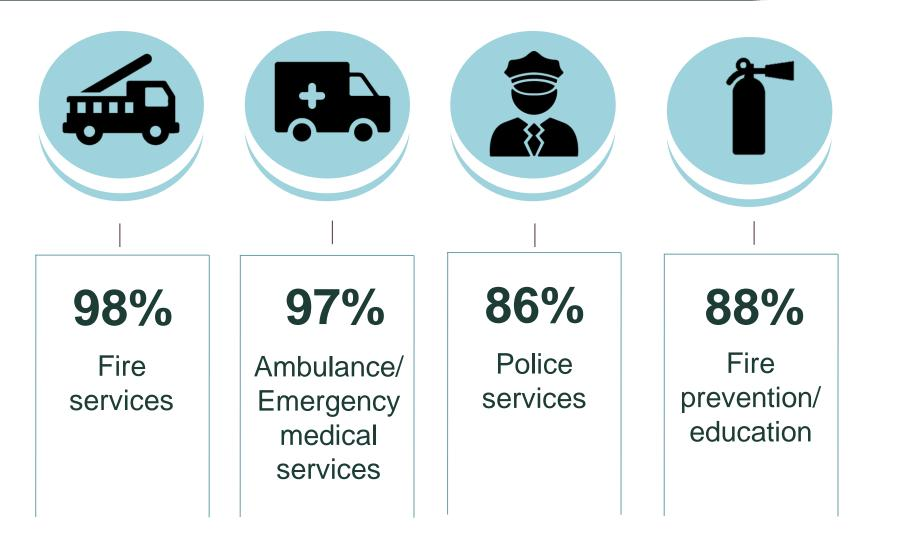
Safety in Arlington Heights

Overall feeling of safety in Arlington Heights





Safety Services in Arlington Heights



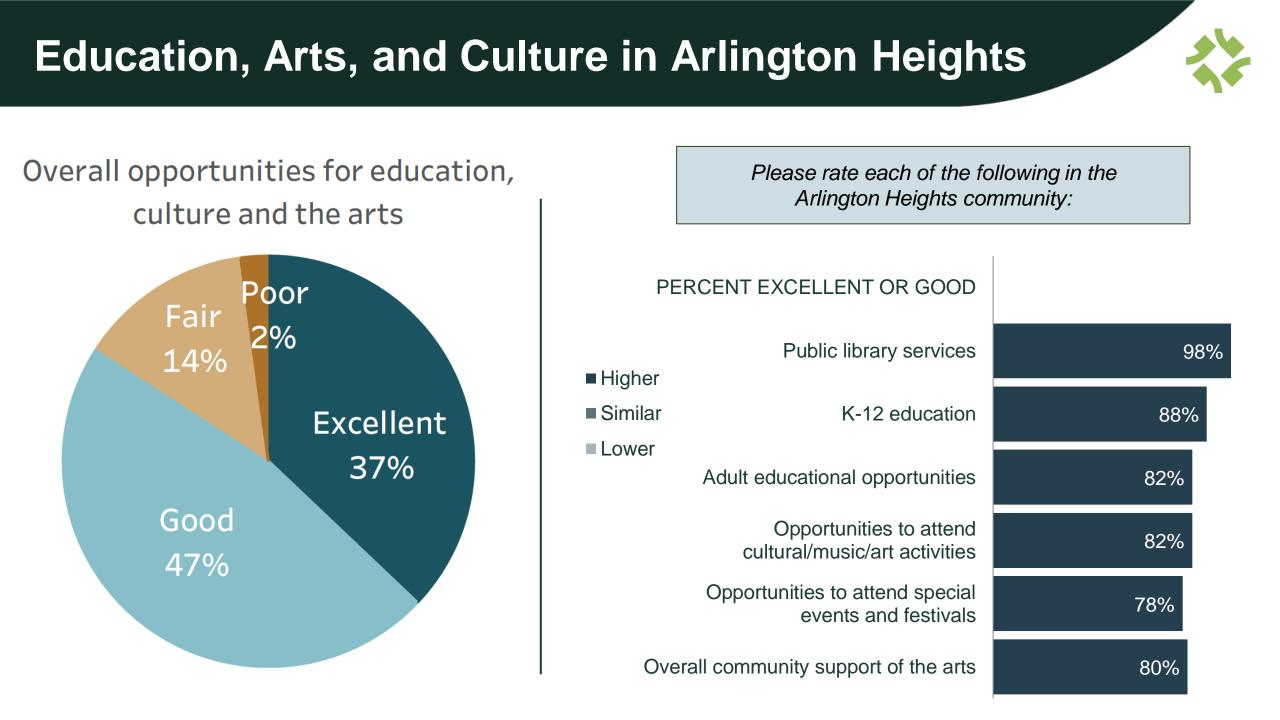
Percent excellent or good All similar to national benchmarks



Arlington Heights' educational and cultural opportunities are a valued aspect of the community.



G6
G7
G6
G6
G6
G7
G7
G6
G6
G6
G7
G7
G7
G6
G6
G6
G7
G7
G7
G7
G6
G6
G7
<td



Village Event Attendance

16. Did you attend any of the following events hosted by the Village in the last two years?

	Chose not	Did not
Attended	<u>to attend</u>	<u>know about</u>
Arlington Alfresco Outdoor Dining Experience (May – September)1	2	3
Sounds of Summer Concerts (Thursdays & Fridays in mid-June – July)1	2	3
Harmony Fest featuring the Taste of Arlington Heights (End of September)	2	3
Autumn Harvest (First Saturday of October)1	2	3
Community Open House with Police, Fire, & Public Works		
(Second Saturday of October)1	2	3
Tree Lighting and events at Harmony Park (Friday after Thanksgiving)1	2	3



Village Event Attendance



Did you attend any of the following events hosted by the Village in the last two years? Did not know about Attended Chose not to attend Arlington Alfresco Outdoor Dining Experience 69% 12% 19% Sounds of Summer Concerts 19% 50% 31% Harmony Fest 45% 29% 25% Autumn Harvest 30% 31% 37% Open House with Police, Fire, & Public Works 10% 40% 50% Tree Lighting at Harmony Park 31% 49% 20% 0% 20% 40% 60% 80% 100%



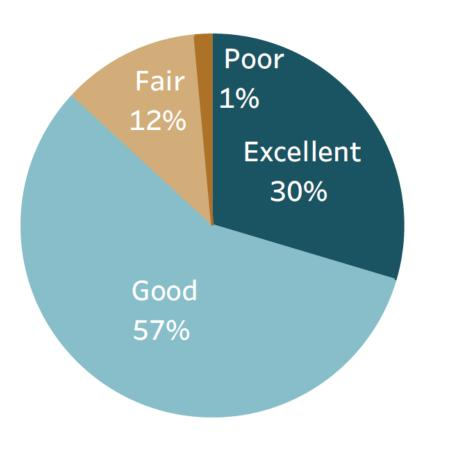
Residents appreciate many aspects of the local economy but show concern about general affordability and their own economic outlook.

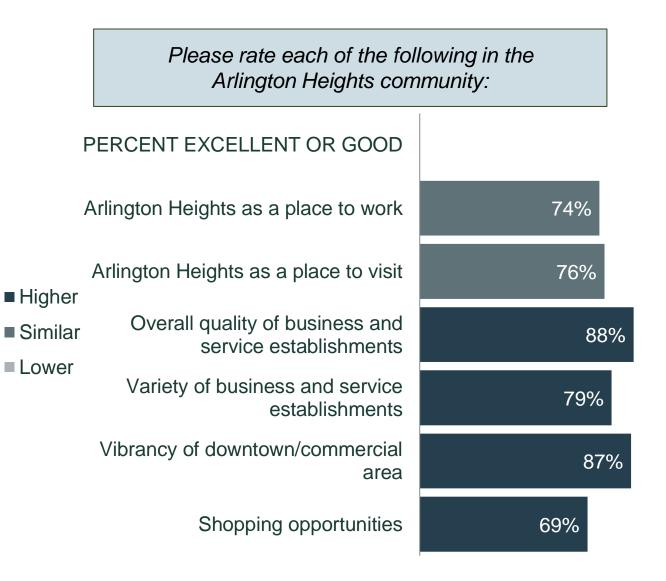


66
66
77
11
77
12
16
66
16
12
16
66
16
16
17
12
16
66
16
16
17
12
16
17
12
16
17
12
16
17
12
16
17
12
16
17
17
12
16
17
17
12
16
17
17
17
17
12
16
17
17
17
17
17
17
17
16
16
17
17
17
17
17
17
17
17
17
17
17
17
17
17
17
17
17
17
17
17
17
17
17
17
17
17
17
17
17
17
17
17
17
17
17
17
17
17
17
17
17
17
17
17
17
17
17
17
17
17
17
17
17
17
<td

The Economy in Arlington Heights

Overall economic health of Arlington Heights

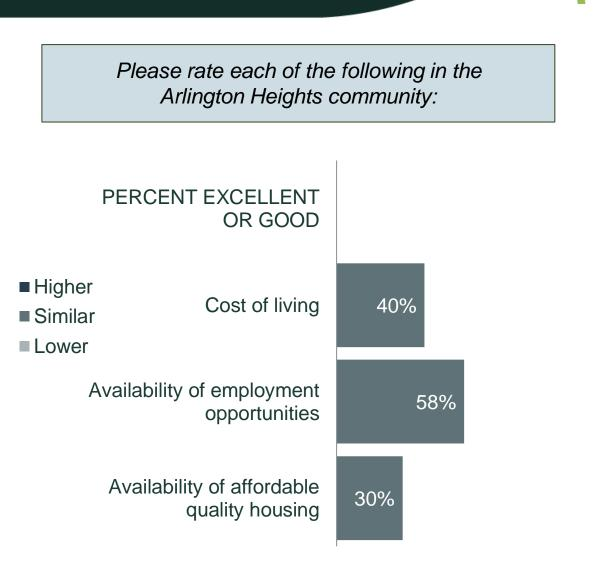




The Economy in Arlington Heights

What impact, if any, do you think the economy will have on your family income in the next 6 months? Do you think the impact will be:

Very positive Somewhat positive 14% 43% Neutral 33% Somewhat negative Very negative



Arlington Park Redevelopment

14. Have you visited the Village's Arlington Park Redevelopment webpage (www.vah.com/arlingtonpark) for updates regarding this project?

O Yes (skip to Question 16)


O No (continue to Question 15)

15. If you have not visited the Village's Arlington Park Redevelopment page, why not?

O I did not know about the website

O I did not know about the project

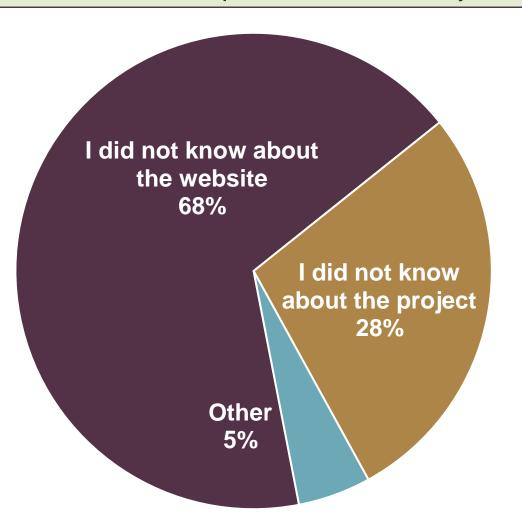
O Other



Arlington Park Redevelopment



If you have not visited the Village's Arlington Park Redevelopment website, why not?



Summary of Conclusions

- Arlington Heights residents experience a high quality of life and a strong sense of community.
- Residents generally feel safe in Arlington Heights but continue to prioritize safety within the Village.
- Arlington Heights' educational and cultural opportunities are a valued aspect of the community.
- Residents appreciate many aspects of the local economy but show concern about general affordability and their own economic outlook.

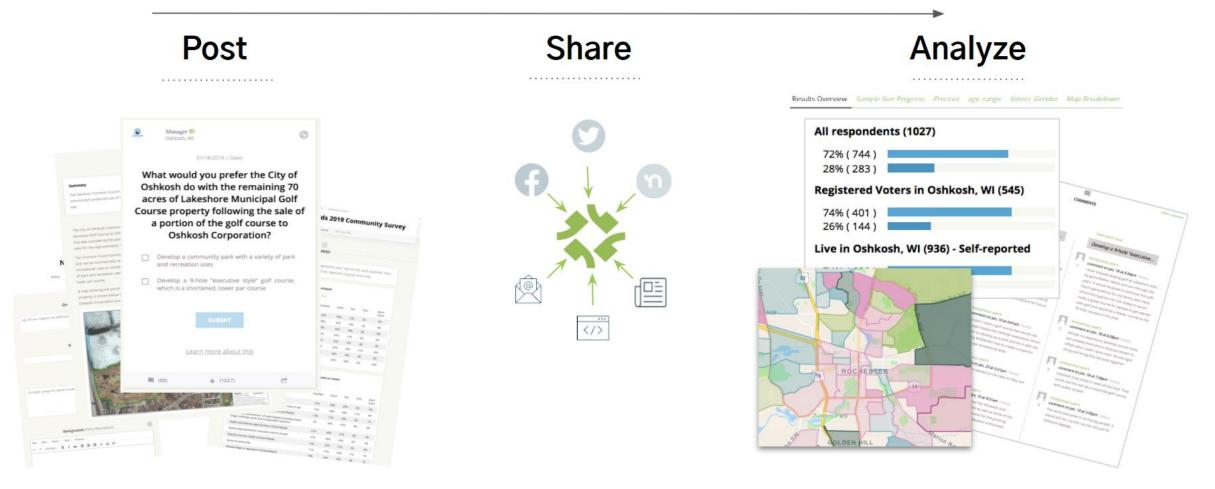


Debriefing The Survey Results



Continue Resident Engagement on Polco

Don't let the community input and dialogue conclude with the survey.



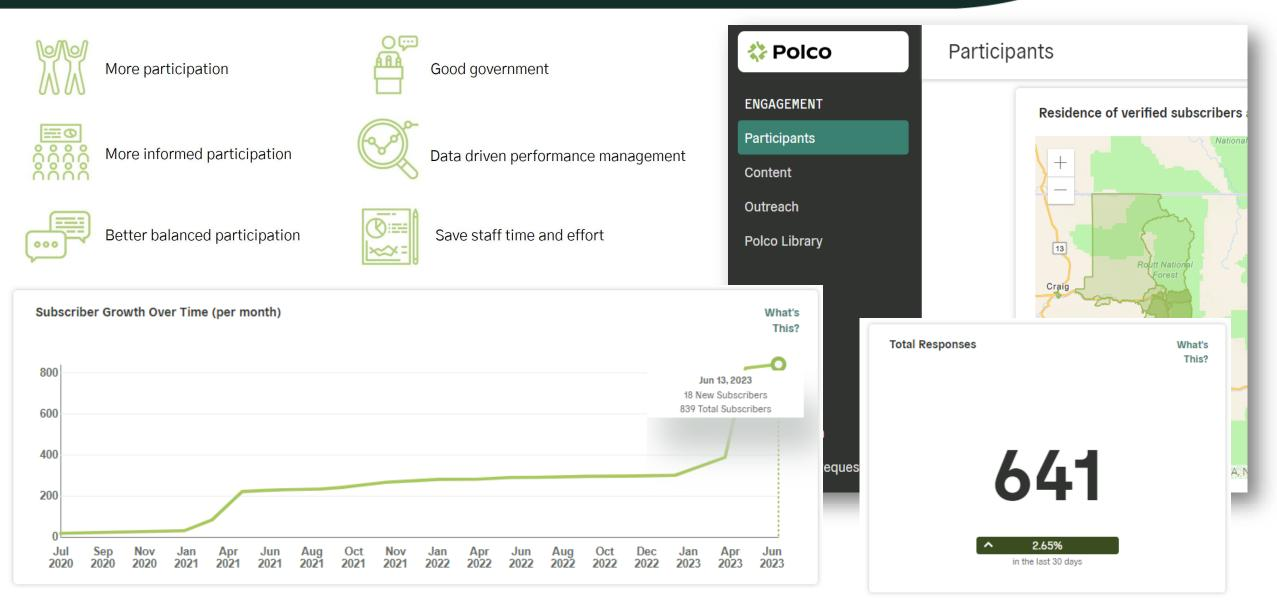
- Library of professional civic content
- Easily post custom surveys & polls

- Representative samples of households
- Accumulating residents on digital panels

- Maps, trendlines and dashboards
- Advanced benchmarking analyses

Polco Performance Dashboards





Questions?



Thank you!

Joe Dell'Olio Senior Survey Associate Polco/National Research Center joe@polco.us

Polco NRC